2023 ALLIGATOR HUNTING SEASON REPORT





MISSISSIPPI DEPARTMENT OF WILDLIFE, FISHERIES, AND PARKS

EXECUTIVE DIRECTOR: LYNN POSEY

Table of Contents

| Public Waters Hunting Season | Page Number | | | | |
|--|-------------|--|--|--|--|
| Permitting Process | # | | | | |
| Permit/Drawing Plan | # | | | | |
| Drawing Results | # | | | | |
| 2022 Harvest Statistics | # | | | | |
| 2022 Alligator Hunter Experience Survey Res | ponse # | | | | |
| Harvest History 2005–2022 | # | | | | |
| Alligator Hunting Season Violation Citations | # | | | | |
| License/Permit Revenue | | | | | |
| Hunter Recruitment from Alligator Season | | | | | |
| MS Alligator Hunting Records | # | | | | |
| Alligator Hunting Season Notes | # | | | | |
| Private Lands Hunting Season | | | | | |
| Permitting Process | # | | | | |
| Permitting Results | # | | | | |
| Open Counties Map | # | | | | |
| Private Land Application | # | | | | |
| Permitted Property Map Index | # | | | | |
| Permitted Property Location Maps | # | | | | |

ALLIGATOR HUNTING IN MISSISSIPPI

There are two alligator hunting seasons offered in Mississippi and one special seasons:

- 1. Public Waters Alligator Season
- 2. Private Lands Alligator Hunting Season
- 3. Special Season on Pelahatchie Bay on the Ross Barnett Reservoir

Permits are offered as a "special permit" only and require an application process for both.

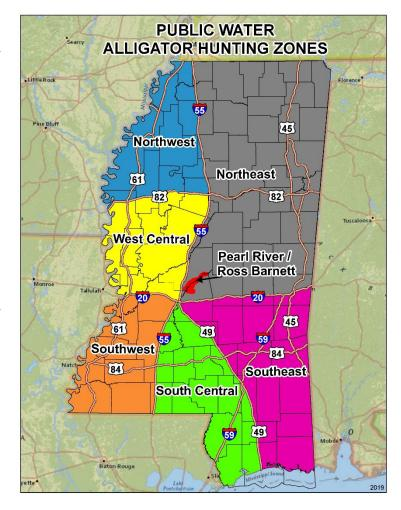
PUBLIC WATERS ALLIGATOR SEASON

Permitting Process

Applications were accepted by an online electronic process from June 1-8, 2023. An electronic processing fee of \$2.39 was charged for each application. Applicants can only apply once in one alligator hunting zone of their choice. There are seven Alligator Hunting Zones. Applicants must be residents at least 16 years of age and must possess a prerequisite Mississippi hunting license. Nonresidents who possess a valid Lifetime Hunting License are eligible to apply.

Drawing/Permitting Process

A third party entity, MSI, conducts a computer based random drawing of applicant **MDWFP** Customer Identification Numbers of the applicants for each hunting zone, based upon the allotted numbers of permits in each hunting zone. An email is sent to each winning applicant to notify them that they have been drawn and are provided instructions with a secure internet link to begin the permit purchasing process. Winners have 48



hours to complete the purchase process. After 48 hours, any unsold permits are submitted for a second drawing from the remaining pool of undrawn applicants in each hunting zone. Email notifications are sent to winners of the second drawing and they have a 48-hour period to purchase their permit. An Alligator Possession Permit, Alligator Hunting License, and two Temporary Possession Tags are mailed to each permit holder. An alligator hunting information packet is mailed to each permit holder that includes an instructions letter, Alligator Hunting Guide, Harvest Reporting Instructions, Harvest Report Information Cards, and FAQs.

2023 Alligator Permit Drawing Plan

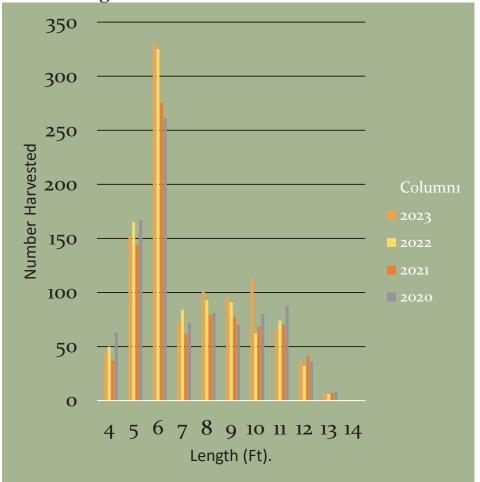
| 2023 CALENDAR YEAR | JUNE CALENDAR MONTH | | MONDAY FIRST DAY OF WEEK | , | AWING PROCESS | CALENDAR |
|-----------------------|------------------------|---|---|-------------------------------------|---------------|----------|
| Monday | Tuesday | Wednesday | Thursday | Friday | Saturday | Sunday |
| 29 | 30 | 31 | Applications accepted beginning at 10am | 02 | 03 | 04 |
| 05 | 06 | 07 | 08 Applications end at 10am | 09 Data transfer | 10 | 11 |
| 12 Data transfer | 13 Data transfer | Emails to winners at 12 noon. Begin Permit Purchase Process | 15 Reminder email at Noon | Purchase process ends at 12 noon | 17 | 18 |
| 19 Data transfer | Data transfer | Emails to 2nd Draw Winners at 12 noon. Begin purchase process | 22 Reminder email at Noon. | Purchase process ends at 12 noon. | 24 | 25 |
| 26 | 27 | 28 | 29 | 30 | 01 | 02 |
| 03 | 04 | 05 | 06 | 07 | 08 | 09 |

- * 1st Drawing Winners are notified by email at 12:00 Noon 6/14/23 with a direct link to purchase their permit and license.
 - A reminder email is sent if a permit has not been purchased after 24 hours.
 - Winners have 48 hours to complete the purchase.
 - Any unpurchased permits in each zone are returned for a 2nd Drawing process.
- ** 2nd Drawing consists of only unclaimed permits from 1st Drawing.
 - 2nd Drawing Winners are notified by email at 12:00 Noon 6/21/23 with a direct link to purchase their permit and license.
 - A reminder email is sent if a permit has not been purchased after 24 hours.
 - Winners have 48 hours to complete the purchase.

2023 Alligator Permit Drawing Results

| Number of Applicants | 6,373 |
|--------------------------------------|-------------|
| Number Drawn 1st Drawing | 960 |
| Number Sold 1st Drawing | 850 (88.5%) |
| Number Drawn 2nd Drawing | 130 |
| Number Sold 2nd Drawing | 104 (80%) |
| Number of "Opt Outs" for 2nd Drawing | 69 |
| Grand Total Sold | 954 (99.3%) |

Alligator Harvest Statistics 2020-2023



Alligator Harvest Statistics 2023

| Time ator trainest statistic | CS 2020 |
|------------------------------|----------|
| Total Harvest | 838 |
| Average Length | 7.69 ft. |
| Average Length Under 7 ft. | 6.02 ft. |
| Average Length Over 7 ft. | 9.65 ft. |
| Males | 69% |
| Females | 31% |

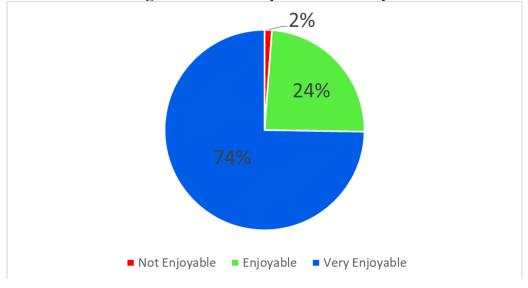
Alligator Season 2023 Statistics

| Total # of Applicants Who Hunted: | 659 |
|---|--|
| Total # Hunters Who Participated: | 3705 |
| Size of Average Hunting Party: | 5.62 |
| Total alligators harvested: | 838 (457 < 7' and 381 > 7') |
| Total Alligators Captured and Released: | 1540 |
| Capture Methods: | Rod/Reel (803) / Bowfishing Equipment (17) / Snare Pole (13) / Harpoon (5) |
| Total Hunters Who Harvested an Alligator: | 730 |
| Total Hours Spent Hunting: | 9,911 |
| Total Hours Per Alligator: | 6.4 |

Alligator Season 2023 Statistics

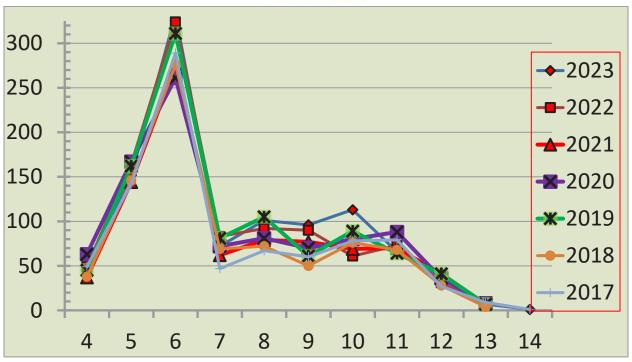
| Zone | Total Gators | Average Length Male | Shortest Length Male | Longest Length Male | Average Length Female | Shortest Length Female | Longest Length Female |
|---------------|-----------------|---------------------------|----------------------------|---------------------------|-----------------------------|------------------------------|-----------------------------|
| West Central | 225 | 8.29 | 4.0 | 14.25 | 6.55 | 4.66 | 9.25 |
| Southwest | 239 | 8.49 | 4.75 | 13.25 | 6.44 | 4.50 | 9.41 |
| Southeast | 112 | 7.96 | 4.41 | 13.25 | 6.38 | 4.25 | 9.25 |
| South Central | 92 | 7.43 | 4.5 | 11.66 | 6.13 | 4.16 | 9.16 |
| Pearl River | 77 | 8.47 | 5.25 | 12.33 | 7.09 | 4.25 | 9.9 |
| Northwest | 14 | 8.69 | 4.58 | 13.83 | 6.16 | 5.75 | 6.83 |
| Northeast | 78 | 7.9 | 4.5 | 12 | 5.41 | 4.16 | 6.91 |





Alligator Harvest By Size Class

Public Waters



MS Alligator Season Harvest History - Since 2005

| | | | PEARL ZONE | PASCAGOULA ZONE | # Gators Harvested | PVT LANDS | |
|-------|---------|--------------|-------------------------|--------------------|-------------------------|--------------|----------|
| | # | # | # | | per Permit on Public | # | # Open |
| YEAR | Permits | Applications | Harvested | # Harvested | Waters | Harvested | Counties |
| 2005 | 50 | 719 | 30 | NA | 0.60 | | |
| 2006 | 100 | 1205 | 47 | NA | 0.47 | 0 | 3 |
| 2007 | 200 | 1233 | 66 | 68 | 0.67 | 0 | 3 |
| 2008 | 240 | 1636 | 58 | 72 | 0.54 | 22 | 7 |
| 2009 | 240 | 1626 | 96 | 58 | 0.64 | 59 | 13 |
| 2010 | 260 | 2086 | 132 | 92 | 0.86 | 86 | 17 |
| 2011 | 480 | 2858 | 91 | 91 | 0.38 | 99 | 25 |
| 2012 | 810 | 7,212 | 513 (State | wide 6 Zones) | 0.63 | 104 | 28 |
| 2013 | 920 | 25,529 | 677 (Statewide 7 Zones) | | 0.73 | 103 | 28 |
| 2014 | 920 | 30,121 | 682 (Statewide 7 Zones) | | 0.74 | 96 | 28 |
| 2015 | 1,138 | 11,639 | 982 (Statewide 7 Zones) | | 0.86 | 127 | 28 |
| 2016 | 920 | 6,094 | 784 (Statewide 7 Zones) | | 0.89 | 95 | 31 |
| 2017 | 920 | 4,141 | 741 (Statewide 7 Zones) | | 0.81 | 119 | 33 |
| 2018 | 930 | 4,190 | 761 (State) | wide 7 Zones) | 0.81 | 106 | 34 |
| 2019 | 957 | 4,414 | 922 (Statewide 7 Zones) | | 0.96 | 95 | 36 |
| 2020 | 986 | 5,548 | 876 (Statewide 7 Zones) | | 0.89 | 117 | 36 |
| 2021 | 985 | 6,103 | 776 (Statewide 7 Zones) | | 0.79 | 117 | 36 |
| 2022 | 980 | 7,050 | 830 (State) | wide 7 Zones) | 0.85 | 142 | 36 |
| 2023 | 953 | 6,373 | 838 (State) | wide 7 Zones) | .88 | 149 | 36 |
| TOTAL | | | 10 | ,283 | | 1,487 | |

Pelahatchie Bay Season 2023

| Number of Partnered Applications | 718 |
|----------------------------------|-----------------------------|
| Applications Drawn | 12 |
| Number of Tags Sold | 24 (2 tags per application) |

| Total # of Applicants Who Hunted: | 21 |
|---|--|
| Total # Hunters Who Participated: | 120 |
| Size of Average Hunting Party: | 5.714 |
| Total alligators harvested: | 21 (2 < 7' and 19 > 7') |
| Total Alligators Captured and Released: | 22 |
| Capture Methods: | Rod/Reel (19) / Snare Pole (1) / Harpoon (1) |
| Total Hunters Who Harvested an Alligator: | 17 |
| Total Hours Spent Hunting: | 215 |
| Total Hours Per Alligator: | 9.773 |

Alligator License/Permitting Revenue 2021-2023

| | | 9 | | | 8 | | | |
|--------------|-------|-----------|-----------|-----------|-----------|------------------|-----------|-----------------|
| Privilege | Cost | Number | Number | Number | Number | Revenue | Revenue | Revenue |
| | Each | Sold 2020 | Sold 2021 | Sold 2022 | Sold 2023 | 2021 | 2022 | 2023 |
| | | | | | | | | |
| Alligator | \$25 | 3041 | 3340 | 3,193 | 3,237 | \$83,500 | \$79,825 | \$80,925 |
| Hunting | 723 | 3041 | 3340 | 3,133 | 3,237 | \$65,500 | \$75,025 | 900,323 |
| _ | | | | | | | | |
| License | | | | | | | | |
| Public Water | \$200 | 986 | 985 | 980 | 953 | \$197,000 | \$196,000 | \$190,600 |
| Possession | | | | | | | | |
| Permit | | | | | | | | |
| RES Private | \$100 | 120 | 104 | 120 | 120 | \$10,400 | \$12,000 | \$12,000 |
| Lands | | | | | | | | |
| Possession | | | | | | | | |
| Permit | | | | | | | | |
| NR Private | \$200 | 12 | 14 | 22 | 22 | \$2,800 | \$4,400 | \$4,400 |
| Lands | | | | | | | | |
| Possession | | | | | | | | |
| Permit | | | | | | | | |
| TOTAL | | | | | | \$293,700 | \$292,225 | \$287.925 |
| · · · · · · | | | | | | \$233,700 | 7232,223 | 7207,323 |

HUNTER RECRUITMENT BY ALLIGATOR HUNTING SEASON

| YEAR | # First Time Customers Who Bought a (754) Alligator Hunting License | Total # of Alligator Hunting Licenses Sold | Percent New MDWFP Customers | # Permits Issued |
|-------|---|--|--------------------------------------|---------------------|
| 2023 | 153 | 3,237 | 4.8 | 953 |
| 2022 | 194 | 3,193 | 6.08 | 980 |
| 2021 | 137 | 3,342 | 4.10 | 985 |
| 2020 | 130 | 3,041 | 4.27 | 986 |
| 2019 | 154 | 2911 | 5.29 | 960 |
| 2018 | 139 | 2126 | 6.53 | 930 |
| 2017 | 156 | 3088 | 5.05 | 920 |
| 2016 | 204 | 3283 | 6.21 | 920 |
| 2015 | 207 | 3602 | 5.74 | 1138 |
| 2014 | 175 | 2887 | 6.06 | 920 |
| 2013 | 205 | 2762 | 7.42 | 920 |
| 2012 | 162 | 2169 | 7.47 | 810 |
| 2011 | 77 | 1424 | 5.41 | 480 |
| 2010 | 54 | 865 | 6.24 | 260 |
| 2009 | 57 | 834 | 6.83 | 240 |
| 2008 | 65 | 816 | 7.97 | 240 |
| TOTAL | 2,269/142 avg. | 33,045 | 5.59 | 10,687 |

| Alligator Hunting Records – Public Waters | | | | | | | |
|---|--------------------------|-----------------------|-----------------------|-----------------------|--|--|--|
| | As | of close of 2023 Hur | nting Season | | | | |
| | Longest (male) | Heaviest (male) | Longest (female) | Heaviest (female) | | | |
| RECORD | 14 ft. 3 in. | 822 lbs. | 10 ft. 2 in. | 319 lbs. | | | |
| Taken by: | Donald Woods | Clayton Gibson | Jim Denson | Craig Jones | | | |
| Town | Oxford, MS | Natchez, MS | Madison, MS | Mendenhall, MS | | | |
| Date | August 25, 2023 | August 28, 2015 | August 28, 2022 | August 30, 2015 | | | |
| Water Body | Yazoo River | MS River | Pearl River | Eagle Lake | | | |
| Method of Harvest | Rod/Reel -Snatch hook | Rod/Reel -Snatch hook | Rod/Reel -Snatch hook | Rod/Reel -Snatch hook | | | |
| Length | 14 ft. 3 in. | 13 ft. 1/2 in. | 10 ft. 2 in. | 9 ft. 11 in. | | | |
| Weight (lbs.) | 802.5 | 822 | 193 | 319 | | | |
| Belly Girth (in.) | 65 | 65 | 35 | 47 | | | |
| Tail Girth (in.) | 46 1/2 | 48 | 24 | 37 | | | |
| ZONE | West Central | Southwest | Pearl/RBR | West Central | | | |

| Alligator Hunting Records - Private Lands | | | | | |
|---|-------------------------|-------------------------|-----------------------|------------------------|--|
| As of close of 2023 Hunting Season | | | | | |
| | Longest (male) | Heaviest (male) | Longest (female) | Heaviest (female) | |
| RECORD | 14 ft. 1/4 in. | 826 lbs. | 10 ft. 1/2 in. | 9 ft. 5.5 in. | |
| Taken by: | Kennie Crechale | Kennie Crechale | Jonathon Kent | Kevin Goza | |
| Town | Morton, MS | Morton, MS | Greenwood, MS | Flowood, MS | |
| Date | August 29. 2015 | August 29. 2015 | September 19, 2015 | September 25, 2010 | |
| County Taken | Warren Co. | Warren Co. | Issaquena Co. | Issaquena Co. | |
| Length | 14 ft. 1/4 in. | 14 ft. 1/4 in. | 10 ft. 1/2 in. | 9 ft. 5 4/8 in. | |
| Weight (lbs.) | 826 | 826 | 283 (Tie Record) | 283 (Tie Record) | |
| Belly Girth (in.) | 68 | 68 | 46 | 48 | |
| Tail Girth (in.) | 48 | 48 | 32 | 32 | |
| Method of Harvest | Firearm/Rifle - Daytime | Firearm/Rifle - Daytime | Rod/Reel -Snatch hook | Rod/Reel - Snatch Hook | |

RECORD LENGTH Male ALLIGATOR

On August 25, a new state record for the longest male alligator was taken by Donald Woods of Mississippi. The alligator was killed on the Yazoo River and measured 14 feet 3 inches long.



Additionally, the alligator had been previously captured and tagged as "Yellow 105" by the MDWFP in 2007. Arnett reports, "The alligator was tagged by the former coordinator, Ricky Flynt, on May 31, 2007 as part of a research project. At that time, the alligator measured exactly 10 feet 9 inches. The goal of the research is to obtain biological measurements and location information in hopes that alligator hunters may one day recapture or harvest previously tagged alligators in order to learn more about alligator movements and growth rates.

PRIVATE LANDS ALLIGATOR HUNTING

In 2023, there were 36 counties open to private lands alligator hunting. Applications for private land alligator hunting vouchers are accepted during May and June, the deadline is July 1. Applications are accepted from anyone, resident, or nonresident, with signed landowner permission for properties located within any open county. Applicants must provide a completed application, signed by the applicant and the landowner, a copy of the property deed, a copy of current year tax receipts for the property, a map that shows the general location of the property within the county, and a map of the property boundaries. The MDWFP digitizes the property boundaries and privately owned, permanent surface water located on the property to determine total acres of privately owned surface water (privately owned alligator habitat). Alligator Harvest Permit Vouchers are issued to approved property applicants at the rate of one voucher for the first 20 acres of privately owned alligator habitat and additional vouchers for each additional 100 acres of privately owned alligator habitat. Each voucher in conjunction with the purchase of a Private Lands Alligator Possession Permit (\$100 for residents and \$200 for nonresidents) and Alligator Hunting License (\$25) allows the harvest of two alligators at least four feet long, however only one of the two may exceed seven feet long.

| Number of Property Applications Received | 106 |
|--|--------|
| Number of Properties Permitted | 103 |
| Number of Harvest Vouchers Issued | 292 |
| Number of Private Water Acres Involved | 19,444 |
| Number of Alligators Harvested | 149 |

